Trends



in retail

Issue 2 June, 2015

Content

- 1. Ethnic Marketing Trends
- 2. Food Waste and Retail
- 3. Data Highlights
 - ⇒ Monthly Retail Trade
 - ⇒ Retail Sales Growth Canada

1. Ethnic Marketing Trends

There are over 200 ethnicities in Canada and Statistics Canada reports that over 70 per cent of all population growth in Canada comes from immigration. By 2017, one in five Canadians will be a visible minority.

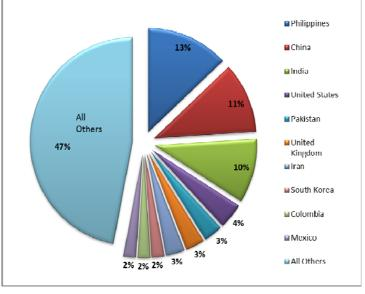
What does that mean for retailers?

We found a number of studies on the topic and a few important findings are highlighted here.

The two largest visible minority groups in Canada are South Asian and Chinese. The 2011 National Households Survey has South Asian as the larger group, representing 25 per cent of the total visible minorities and 4.8 per cent of Canada's total population. Chinese make up 21 per cent of the visible minority population and four per cent of the total population (Statistics Canada). Figure 1:

New Immigrants

(2006 to 2011) – Top Ten Countries



Source: Statistics Canada, 2011

- According to Nielsen Research (2015), visible minorities are changing the Canadian landscape. Led by South Asian and Chinese ethnic groups, visible minorities will provide a five billion dollar per year opportunity by 2017 in the retail sector. Some interesting facts about these consumer groups include:
 - ⇒ COSTCO is king: both South Asians and Chinese tend to choose their retailers based on location, quality and price. Costco seems to be delivering what they need.
 - ⇒ Snacking is a new behaviour for both groups after coming to Canada: for South Asians "natural" and "notprocessed" attributes are important. Therefore, they mostly snack on fruits, vegetable and nuts. They also love spicy and salty snacks found in ethnic stores. Chinese consumers prefer mini-meals. They like warm food and beverages and items that are convenient to make such as dumplings and spring rolls.
 - ⇒ Chinese consumers are moving away from stir-frying towards more healthier food preparations such as baking and steaming.
 - ⇒ Checking labels is crucial for Muslims: buying groceries in Canada is challenging for them as they have to read labels to find out which items are halal.

- ⇒ Overwhelmed newcomers with busy lifestyles are looking for Home Meal Replacements (HMR) which are fresh and natural.
- Canadian Grocer magazine (2015) states that Canadian big-box retailers are analysing their customer data to understand the multicultural segment. For example: Loblaw Companies Ltd., using their data has found that similar to mainstream customers- there is an increasing demand for HMR options and convenience products that are also healthy. The HRM category is worth \$2.4 billion in Canada and within it "multicultural" is the fastest growing segment.
- Retailers have opportunities to promote multicultural cuisine among non-visible minority consumers as well. Studies have found households with singles and couples are the number one shoppers for multicultural speciality items.
- Smart ethnic retailers are aware of the pockets where ethnic groups tend to live and are quickly building stores in those areas.
- Canadian supermarkets are trying to capture this market by acquiring ethnic grocery stores. Loblaws acquired T&T, the largest Chinese supermarket chain in Canada. Metro has appointed a category manager for ethnic products and has hired an outside agency to help them better understand South Asian consumers.

Trends in Retail

With over 200 ethnicities in Canada, ethnic marketing is not just a passing fad. Recognizing these trends are important for retailers, both small independents and big-box. Retailers need to reflect the customers they serve, using variety of visual, language and ethnic specific media to

attract ethnic consumers. Identifying these trends is also important for agri-food manufacturers. Focusing some innovation strategies on products and meal solutions that assist multicultural customers to access healthy and convenient foods could be lucrative.

2. Food Waste and Retail

In 2014, the Value Chain Management Centre (VCMC) estimated that \$31 billion worth of food finds its way to landfill, compost piles or animal feed each year. The United Nations' Food and Agriculture Organization (FAO) formula estimates

the cost of food waste in Canada would exceeds \$100 billion. Figure 2 illustrates where quantifiable food waste occurs along the value chain.

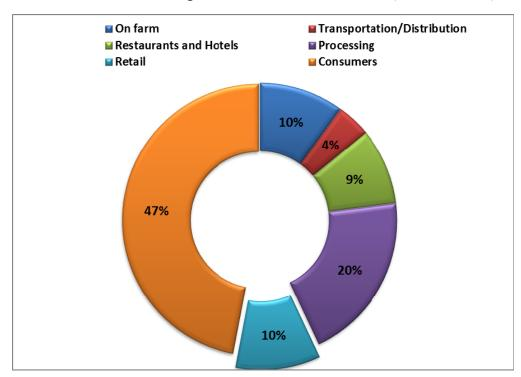


Figure 2: Where Food Waste Occur Through Canada's Food Value Chain (% Distribution)

Source: Value Chain Management Center Study, 2014

Based on this information, the largest single contributor to waste are consumers. Nearly 50 per waste at retail level is about 10 per cent. cent of the \$31 billion in food waste originates

from food thrown away in Canadian homes. Total

Table 1: Hot Spots and Root Causes of Food Waste at Retail Level

What are the hot spots for food waste?	Fruits and Vegetable Seafood Meat Bakery and Deli Readymade food
Why does food waste occur (root causes)?	Inaccurate forecasting Food safety issues Increasing market share of ready-made food Date codes (expiry dates/best before dates) Fluctuations in delivery from suppliers Cold chain deficiencies Rejection on arrival at distribution centers or stores During handling Increasing merchandising standards Product differentiation Market over-saturation

Source: Provision Coalition: Agri-food@Ivey and Value Chain Management Centre

The main way that retailers contribute to food waste is flier promotions. It is found that fliers have the potential to encourage consumers to seek out deals and buy beyond their needs. An almost invariable outcome of this is that consumers place an overly high importance on price and buying in bulk, which then leads to increased waste. The VCMC study indicates waste at retail can be avoided if grocers stopped thinking simply in terms of selling great volumes of products and improve relations along the entire supply chain. The report's findings also suggest, through reducing food waste, retail business can reduce operating cost by 15 to 20 per cent and increase profitability by about 11 per cent.

Meanwhile, a number of anti-food waste programs are emerging in Canada and elsewhere.

One of the most popular campaigns is called "Love Food Hate Waste" and it was introduced by the Waste and Resource Action Program (WRAP), a charity organization in the UK. Another anti-waste campaign that has received international attention is the "ugly" fruits and vegetable campaign launched by a French grocery chain. It is estimated that this campaign will help to reduce the waste of 300 million tons of produce a year in France. Recently, Metro Vancouver signed an agreement with WRAP to introduce the campaign to Canada with the involvement of other main grocery retailers. Retailers were identified as the most important sector to help promote the anti-food waste message to consumers.

3. Data Highlights

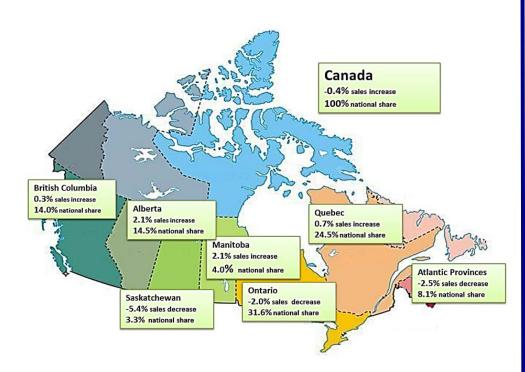
Monthly Retail Trade - Retail sales are down in the first quarter of 2015 compared to the last quarter of 2014. The greatest drop in sales occurred in specialty food outlets and beer & wine stores. Following the holiday season a drop in first quarter sales is considered normal. Stronger sales are expected in the second quarter of 2015.

Grocery Sales in Alberta			
	Quarter 4, 2014	Quarter 1, 2015	Percent Change
Supermarkets	\$2,793	\$2,517	-9.891%
Convenience	\$173	\$160	-7.52%
Specialty	\$153	\$116	-24.43%
Beer & Wine	\$703	\$532	-24.27%

Data in millions where applicable. Source: Statistics Canada, 2015

Retail Sales Growth Canada-2013

Better than average economy and younger than average population helped propel Alberta's grocery sales last year. Alberta's 2.1 per cent increase came on the heels of a 5.3 per cent hike in 2012. Saskatchewan saw the biggest decline last year, while Ontario and Atlantic provinces also show a decline.



Sources:

- Statistics Canada (2011). Immigration and Ethno-cultural Diversity in Canada
- ◆ Canadian Grocer (2015). Special Promotional Feature March/April 2015.
- Fisher, C. (2015). Unveiling Opportunities in Multicultural. Canadian Grocer.
- ♦ Nielsen (2013). Ethnic Opportunity- If Only I Knew
- Pearl Strategy and Innovation Design Inc. (2013). Understanding the Ethnic Consumer.
- Value Chain Management Centre, (2014, 2010). Food Waste in Canada: Opportunities to increase the competitiveness of Canada's agri-food sector, while simultaneously improving the environment. George Morris Centre.
- Provision Coalition. 2013. Developing an Industry Led Approach to Addressing Food Waste in Canada.
- Canadian Grocer. Various Issues.

JEEWANI FERNADO

PhD., MAgrSc., MBA

Provincial Consumer Market Analyst

Phone: 780-415-9773

jeewani.fernando@gov.ab.ca

Competitiveness and Market Analysis Branch Economics and Competitiveness Division

Alberta Agriculture and Forestry J.G.O'Donoghue Bldg. 7000-113 Street, room 302 Edmonton AB T6H 5T6

Get Trends in Retail: email: magda.beranek@gov.ab.ca
Or read on Alberta Food Consumer View Website

http://wwwl.agric.gov.ab.ca/\$department/deptdocs.nsf/all/sis13986

The views and opinions expressed in this article are those of the Economics and Competitiveness Division and do not necessarily reflect the official policy or position of the Ministry of Agriculture and Forestry or the Government of Alberta. Analysis performed within this report is based on limited and open source information. Assumptions made within the analysis are not reflective of the position of the Ministry of Agriculture and Forestry or the Government of Alberta.