The 4-H Motto

"Learn to Do by Doing"

The 4-H Pledge

I pledge

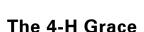
My Head to clearer thinking,

My Heart to greater loyalty,

My Hands to larger service,

My Health to better living,

For my club, my community, and my country.



(Tune of Auld Lang Syne)

We thank thee, Lord, for blessings great on this, our own fair land. Teach us to serve thee joyfully, with head, heart, health and hand.

Published by

4-H Branch

Alberta Agriculture and Rural Development 7000 113 ST NW RM 200 EDMONTON, Alberta, Canada T6H 5T6

Check out our web site at: http://www.4h.ab.ca for an on-line version of this record book Email info@4h.ab.ca Phone 310-0000 (Toll Free Rite Line) then 780-422-4H4H (4444).

No portion of this manual may be reproduced without written permission from the 4-H Branch of Alberta Agriculture and Rural Development

Acknowledgements

The record book was reviewed and edited by: Jeanette Wouters

Design and Layout

Corinne Skulmoski, Electronic/Desktop Publisher, 4-H Branch



RECORD BOOK

TABLE OF **CONTENTS**

The Creed of the 4-H Stock Keeper	1
Transportation Regulations	2
About Your Record Book	2
Hints For Keeping Good Records	2
About Me	3
About My Club	3
More About Me	4
About My Dairy Project	5
You Be The Judge: Assessing Your 4-H Project	6
Dairy Project Pedigree	7
Rate of Growth Record	8
Dairy Health Care Record	9
Project Calf Journey	10
Transportation Regulations	11
Show Record	12
Routine or Fixed Costs	13
Occasional or Variable Costs	13
Equipment Inventory	14
Other Income	16
Budgeting For Your Yearly Expenses	17
Record of Feed Expenses	18
Record of Activities	20
Financial Summary	24
Story of Your Project	26
Your Clipping Page	29
Marking Guide	Inside Back Cover

THE CREED OF THE 4-H STOCK KEEPER


I will:

- 1. Provide comfortable and sufficient quarters for my livestock.
- 2. Feed my livestock on time each day.
- 3. Provide animals with clean water at all times.
- 4. Keep my animals free from parasites.
- 5. Strive to keep my livestock in good health.
- 6. Learn as much as possible about the best methods of feeding and caring for livestock.
- 7. Strive to improve the breeding and quality of my livestock, and of the livestock in my community, from year to year.
- 8. Be kind to animals.
- 9. Always be a good sport in competition.
- 10. Keep an accurate record of my projects.
- Strive to fulfill the basic requirements of being a 4-H Club Member.

I have read and agree to abide by this creed.

Signature _____

Date _____



Transportation Regulations

When you transport your livestock, the regulations require the livestock to be accompanied by a completed Livestock Manifest. This means that when you transport your livestock from your farm to an event, or any club activity, the manifest must be completed before the vehicle leaves your property.

About Your Record Book

Why do we keep records in 4-H?

- To record information about your animal;
- · To record the work you have done;
- To record your club activities;
- · To learn the importance of keeping accurate records in any business;
- To see the actual costs involved in completing your project. Without records, you cannot accurately tell how much of a gain or loss you have made on your investment.

What is involved in a good record book?

- **Completeness** A good record book has all the required information, and has filled every page with any/all relevant information pertaining to the project matter. Any unused lines on any given page should have a neat line through it, indicating that no other information needs to go there. This also includes labeling the front cover of your record book with your club name, the year, your name and what level you are currently in (Jr., Int., Sr.).
- Accuracy Your figures and information should be accurate and up-to-date. Be accurate when weighing your calf and feed.
 This also includes keeping the most recent costs of all expenses.
- **Neatness** Neatness is important to good record keeping as it makes your Record Book easy to read and keeps it organized. Be sure to use the same colour pen throughout.
- Personality As this is your record book, be sure to add some of your personality to it. Feel free to be original! Add
 photographs, newspaper/magazine clippings and articles that are important to your that contain information about your club or
 4-H. Be sure to add dates and descriptions to all pictures that you add to your book.

To help keep this Record Book in good shape, put it into a binder, which will allow you to add extra pages if you chose. Check with your club leader whether your club prefers to have additional information included in your book. Make this book yours as this will become a keepsake for many years.

Additional pages for your record book needed?

On the 4-H Alberta web site at www.4h.ab.ca under the heading Resources there are additional blank pages of the most used pages. These pages are available as a PDF and ready for you to download or just print off and use.

ABOUT ME				
My Name:			Phone Nui	mber:
My Address:				
My age on Janu	ary 1 this year:		This is my	year in 4-H
This year I am a	(circle one)	Junior	Intermediate	Senior
ABOUT MY	Y CLUB			
Club name			Numb	per of members
My club has bee	en operating for		yea	nrs
4-H district		2	1-H region	
Club Leader(s)	Name:		Pi	hone:
	Name:		PI	hone:
	Name:		PI	hone:
CLUB EXE	CUTIVE			
President	Name:		Pi	hone:
Vice President	Name:		PI	hone:
Secretary	Name:		Pi	hone:
Treasurer	Name:		PI	hone:
Press Reporter	Name:		Pi	hone:
Any Others	Name:		Pi	hone:
	Name:		Pi	hone:

MORE **ABOUT ME**

What are your goals this year for you and your project?
What skills are you hoping to learn or learn more about this year?
What are you going to contribute to your club this year?
What are you going to contribute to your club this year?

ABOUT MY DAIR	Y PROJECT					
Name of Calf	Eartag No					
Breed of Calf	lfReg. No					
Date of Birth						
	Reg. No					
Sire Name	Reg. No					
Initial cost or value Check off which age class your proje	would your family pay for a similar call:)					
Junior Yearling (March 1 of last Summer Yearling (June 1 of last	year to May 31 of last year)					
	year to November 30 of last year)					
Intermediate Calf (December 1 of Junior Calf (March 1 to May 31	of last year to February 28 of this year)					
camer can (major) to may c						
	at the beginning of the year.					
Date	Description					

YOU BE THE JUDGE: ASSESSING YOUR 4-H PROJECT

After choosing your project calf for this 4-H year, be sure to take a closer look at your calf's confirmation and answer the questions below:

What are the three most desirable confirmation traits of your project animal?
1.
2
3.
What are the three least desirable confirmation traits or traits you would like to change

What criteria do you consider when selecting your 4-H project animal?
Why did you select this animal to be your project this year?
What are some things that you can do to help your calf look better on show day?

DAIRY PROJECT REGISTRATION

Please provide photocopy

RATE OF GROWTH RECORD

Instructions: Fill in the chart below. Then create a line graph of your animals' height growth at year end.

Month	Sept	Oct	Nov	Dec	Jan	Feb	Mar	Apr	May	Jun	Jul	Aug
Ending Height (cm)												
Starting Height (cm)												
Height Gain (cm)												

Instructions: Fill in the chart below. Then create a line graph of your animals' weight gain at year end.

Month	Sept	Oct	Nov	Dec	Jan	Feb	Mar	Apr	May	Jun	Jul	Aug
Ending Weight (lbs)												
Starting Weight (lbs)												
Weight Gain (lbs)												

Final Weight	– Starting Weight	= Weight Gain	
rıllal vvelylli	– Starting vveight	= vveigiit daiii	

DAIRY HEALTH CARE RECORD

Calf Examination Chart

Complete the following medical examination chart for your 4-H project animal.	
Calf Identification	

Have these management practices been done?	Yes	No	Comments (i.e. method, date, etc.)
Horns Removed			
Extra Teats Removed			
De-wormed			
Free From Flies and Lice			
Vaccinated (indicate for which disease in comments section)			
Tagged			

Calf Heath Chart

The chart below will allow you to track your calf's health and help you calculate total health costs for this 4-H year. Examples: de-worming, vaccinations, hoof trimming, vitamin injections, etc.

Date	Procedure/Problem	Treatment	Administered	Cost (\$)
Nov 12	Hoof Trim	Trimmed hooves to prevent injury	Father and myself	\$14.00
				φ.
		lota	al Health Care Cost (L)	\$

PROJECT CALF JOURNEY

The chart below will help you track you and your project animals practice sessions, and allow you to track your progress.

Date	Type of Activity (leading, clipping, washing, etc.)	Comments on calf behaviour and progress

TRANSPORTATION REGULATIONS

When you transport your livestock, the regulations require that the livestock be accompanied by a completed "Livestock Manifest". This means that when you transport your livestock from the farm to an event, or any club activity, the manifest must be completed before the vehicle leaves the property. For more information on how to fill out the Livestock Manifest, please check out the Resource section of the Alberta 4-H web site

	urpose of N					
	sport	Transport	. V Ow	ner		Dealer on Behalf of
	nly	for Sale by	y 🕒 ···			Owner
Check if Li	vestock Sed	curity Intere	st Declaration is	by Separa	ate Doc	ument
Part B - Tr	ansportation	on and Sale	e Details			
Pen or Lot Nu		on and oan	Date	YYYY / N	M / DE)
				2009/01		
Owner or Dea	aler Name	(Print CI	learly & Press Hard)	-007702	,, 02	Phone #
John	Cuith	`	, ,			403-222-3333
Owner or Dea						+00-222-000
Box	123 Anywher	o. Alhorta	Τ1Δ 1Δ1			
On Account C	Of	<i>c, 110000</i> ,	72712712			
Pay To (If OT	her Than Own	er)		Addı	ress	
, ,		,				
Transport Fro	m Address					Premises ID
	vhere, Alberta	,				
Transport To		<u>′</u>				
	ta Auction M	arket				
Transport To						
Some	olace, Alberta					
Description	on of Livest	ock				
			Brand(s) /		T	
Number	Colour	Kind	Identifier(s)	Loc.	AV	Other Information
4	RWF	Cows	A-A	RR	W	
-	KWF	Cows	71-71	~~	A'WLA	
10	MIX	Calves	NVB		YYN	
10	MIX	Caures	NVD			
					Y/N	
					Y/N	
					T/IN	
					Y/N	
					Y/N	
					Y/N	
T					1714	
Total			3 Certification			
7.1	_		" AND "B" ARE TRU			
14		smille of Ow	ner or (if Permitte	ed) Owner	's Ager	ıt
Part D - In						00
Adj Total	Inspector Sigr	nature	Inspec	ctor #		Client #
					<u> </u>	
Inspect	ion Site #	Assur. Fu		ck-off	'	Livestock Permit #
		Eligibl	e # El	igible		
	ansporter					
Transporter's	_ `				1	11 100
	Trucking Con	+ -				AA-123 ice License #
Transporter's	_ '	Ph	one #	Truc	king Cha	
Bob I				// O		\$400.00
Part F - Li	vestock Se	curity Inter	rest Declaration	(If Sale b	y Own	
Na 1 II	me and Add	ress of Hol	Der of Livestock	Security In	iterest l	n the Livestock
			23-4 Street SE	Caugary, 18	i coerta	7211-3 7 3 Date
/ /	HAT THIS DEC Swith of Own		IKUE			2009/01/01
21		ner				Y2009/01/01
Part G - D			10			DI 1: D ::
	me Received	1 77	Coun			Placed in Pen #
200	09/01/01 ₀		00 AM .	14 hd		123
Received and	Counted By: (Taylor	Print Name) / S	Signature <i>SA Taylor</i>			Premises ID
Sue	uguri		Sri Tuyuri			<i>ABIIIAYQT</i>

SHOW RECORD

Below record what shows you attended with your calf.

Show pate	Snow Attended	Glass	Placing	Juage
Did your ca	alf's behaviour change when ye	ou took her to	a show?	
Did you no	tice an improvement in your ca	alf or your sho	wmanship	skills with each
	ou attended?	•		
What does	your participations in these sh	ows teach voi	12	
wiiat does	your participations in these sin	ows teach you	<i>i:</i>	

ROUTINE OR FIXED COSTS

Includes costs incurred on a regular basis such as pasture, bedding, trucking, insurance, and board.

ltem	Description	Average Cost Per Month	Total Amount (\$)
Bedding	Straw for 6 months	\$10.00	\$60.00
		Total Fixed Costs (J)	\$

OCCASIONAL OR VARIABLE COSTS

Refer to costs incurred on a one time or irregular basis. Examples: gas, meals, lodging, show supplies, show shirts, project events and workshops. Cost of new equipment that you will use for more than one year is record in the Equipment Inventory, page 14 and 15. You assume that material such as show spray or shampoo are used up yearly, so you would record them here as they are considered variable, or one-time costs.

Date	Item Purchased, Expenses or Money Earned	Expense (\$)
April 15	Grooming workshop - gas, entry fee, lunch, cash prize	\$42.00
	Total Variable Costs (K)	\$

EQUIPMENT INVENTORY

This page will be used to keep track of all equipment that you own. All the items will be assigned a value. The Equipment Inventory will be continuous from year to year and should be transferred to the current Record Book each year. Do not include items that you put in Variable Costs (page 13). If the item is shared between family members divide the costs between the amount of people using the equipment.

Date	Equipment Item	or Carried (\$ Forward					
Oct 1, 20XX	Rope Halter	\$10.00	\$1.00	\$9.00			
Nov 5, 20XX	Lost Rope Halter	-\$10.00	-\$10.00	\$0.00			
Nov 8, 20XX	New Rope Halter	\$10.00	\$1.00	\$9.00			
Dec 1, 20XX	New Show Halter	\$60.00	\$6.00	\$54.00			

EQUIPMENT INVENTORY

Date	Equipment Item	Value of Purchased Equipment or Carried Forward	10% Depreciation (\$)	Remaining Value to be Carried Forward (\$)
	Total Va	alue of Equ	ipment (C)	\$

OTHER INCOME

Include any prizes won at fairs, shows or competitions. Indicate the dollar value of the non-cash prizes.

Date	Income Earned	Total Value (\$)
May 3, 20XX	1st Place at District Show - cash prize	\$10.00
June 15, 20XX	Won a Show Halter	\$50.00
		ф.
	Total Income Earned (M)	\$

BUDGETING FOR YOUR YEARLY EXPENSES


The best place to get your estimates is from your previous records or for first time members, your club leader, parents or local producers. Your club may set common prices for your home grown feed.

(This page to be completed by senior members only)

	ESTIMATED FEED						
Kind	Amount/day (kgs)	Days on Feed	Total Amount (kgs x no. of days on feed)	Cost/unit	Total Cost (Total amount x cost/unit)		
	Estimated Total Feed Cost (D)						

ESTIMATED OTHER COSTS		ESTIMATED HEALTH COSTS			
Bedding, Interest, Trucking, Insurance, etc.	Total Cost	Vaccinations, Implants, Vitamin Injections, etc.	Total Cost		
Total Estimated Other Costs (E)	\$	Total Estimated Health Costs (F)	\$		

Total Estimated Yearly Cost



RECORD OF FEED EXPENSES

Start Date of Feed Record	End Date of Feed Record

Feed Ty	pe								
Month	Day	Kg/Day	Per Month	\$/Kg	Cost Per Month	Kg/Day	Per Month	\$/Kg	Cost Per Month
June	30	2	60	\$0.50		0.5	15	\$0.20	\$3.00
		<u> </u>	(H.1)	(I.1)			(H.2)	(L.2)	
			()	(··· · /			(/	\ - /	

Weight measured in kgs.

Feed Type											
Month	Day	Kg/Day	Per Month	\$/Kg	Cost Per Month	Kg/Day	Per Month	\$/Kg	Cost Per Month		
			(H.3)	(1.3)			(H.4)	(L.4)			

Weight measured in kgs.

Feed Type									
Month	Day	Kg/Day	Per Month	\$/Kg	Cost Per Month	Kg/Day	Per Month	\$/Kg	Cost Per Month
			(H.5)		(1.5)		(H.6)		(L.6)

Total kgs of Feed

Total Cost of Feed

For members using more than 6 different types of feeds, please photocopy one of these pages or download from www.4h.ab.ca.

RECORD OF ACTIVITIES

In this Section you will keep record of all of your club's activities throughout the 4-H year. This will include club meetings, shows, special events, competitions, etc. Include the full date, as well as events that you did not attend (and note that you were not able to make it). Also, please specify whether the event was held at a club, district, regional or provincial level.

Date	Notes - Topics discussed, highlights, responsibilities, special guests, location, time and other details.
	Club: Judging Meeting, 10:00 a.m., at the Smith Family Farm, we judged 2 classes and I got one of the
January 10, 2009	classes all correct. The official judge's name was Tom Smith. We had a short meeting after about upcoming
	events
	1

Date	Notes - Topics discussed, highlights, responsibilities, special guests, location, time and other details.

Date	Notes - Topics discussed, highlights, responsibilities, special guests, location, time and other details.

Date	Notes - Topics discussed, highlights, responsibilities, special guests, location, time and other details.

	FΙ	NANCIAL	SUMN	1ARY
--	----	---------	------	-------------

Income Record Final value of project at end of the 4-H year (or what you would pay for a similar calf?)			(B)
Other income			(M)
	Total Project Inc	ome	(0)
Initial cost or value of Project			(A)
Depreciation from equipment inventory		+	(C)
Feed costs from feed record		+	(1)
Routine or fixed costs		+	(J)
Occasional or variable costs		+	(K)
Health care costs		+	(L)
Т	otal Project Expens	ses	(P)
Profit or Loss Calculations Total Income (0) – Total Expense (P) = Profit or	Loss (Q)		
(0)	(P) =	(0)	
Did you experience a profit or loss?			
Do you have any suggestions of things you profit?	ı can do differen	tly next year to incr	

Junior members may continue to the next page; intermediates and senior members, please complete the calculations below.

Estimate		
Final value of project at end of	[:] year	(B)
Estimate of your total yearly c	osts	(G)
	Estimated profit/loss	(N)
Does your estimate show	an overall profit or loss?	
Any explanation as to why	you experienced this profit/loss	.?
This bottom section is to members, please proceed How close was you		rs only; intermediate-aged
or the purpose of this calcula	tion, make both numbers positive. Actual Profit or Loss (Q) = Accuracy (R)
(N)	- (Q) = (1)	(R)
	petter accuracy, whether positivelose to your final calculations? (

STORY OF YOUR PROJECT

Caring for your Project Calf

Having a project animal to take care of is a big responsibility. Below, list the duties and chores that you are responsible for in order to ensure proper care is taken, and that your project animal is healthy and content while in your care.

Daily I am responsible for
Weekly I am responsible for
Monthly I am responsible for
Annually I am responsible for
Other special duties that I completed that are not listed above are

Below, tell the story picked your calf, wh from this 4-H year a	at you learned	d, how you ı	worked to ad	chieve your go	

RECORD BOOK **Story of Your Project Continued**

YOUR **CLIPPING PAGE**

This page is for you to add photographs of you and your calf through out this 4-H year.

YOUR **CLIPPING PAGE**

This page is for you to add photographs of you and your calf through out this 4-H year.

Suggested Marking Guide for Dairy Record Book

ITEM	Month Score	FIRST MONTH					LAST MONTH	TOTAL
Stock Keeper Creed	1							
About Me	2							
About My Club	2							
More About Me	5							
About My Dairy Project	5							
Rate of Growth Record	2 pts./ month							
Equipment Inventory	5							
Budgeting Yearly Expenses	10							
Record of Feed Expenses	5 pts./ month							
Fixed Costs	5							
Variable Costs	5							
Health Care Record	5							
Other Income	5							
Financial Summary	10							
Show Record	5							
Record of Club's Activities	2 pts./ month							
Story of Your Project	20							
Your Clipping Page	10							
Neatness	5							
Marker's Discretion	5							
Total								

