

## CHOOSE A RIDING HELMET

So you're looking to buy an approved equestrian helmet to wear every time you ride.

You're in luck. Thanks to advanced technology and the growing demand for equestrian helmets, there are many brands, styles and colors of ASTM/SEI or BSI\* approved riding headgear to choose from. The number one consideration when choosing your equestrian riding helmet is that it fits properly and feels comfortable. An improperly fitted helmet may not provide you with maximum protection and, if it's too small, will probably create pressure points. After riding

your horse for hours at a time, a helmet should feel like you just put it on.


To help you out in your search for a helmet, here are some tips to fit an equestrian riding helmet properly.

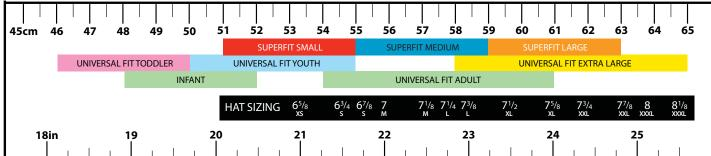


Measure the circumference of your head, placing the measuring tape about one inch above your eyebrows. Round your measurement to the nearest half-inch.



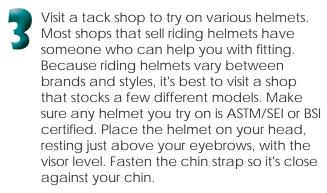
Match your measurement to the appropriate helmet size on the helmet size chart below. The sizing method will depend on the brand of helmet. The size range runs from size 6 for a 46 cm circumference to a size 7¾ for a 62 cm circumference.

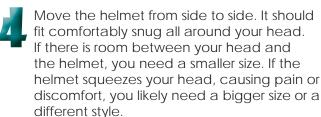






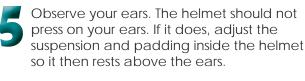
Look for information labels on any approved helmet. In some cases they will be under a removeable sweat-wicking liner. On this particular helmet, the label on the left includes the date the helmet was manufactured, while the label on the right is the SEI certification symbol.

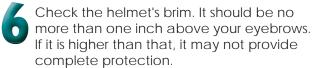


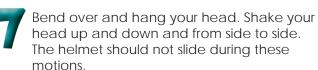




This helmet fits correctly. The excess strap on the harness should be removed or secured once the helmet has been fitted correctly.









This helmet is too big for this rider. It is tilted, the harness is too loose and there is too much room between the helmet and the rider's head.



With so many helmet options on the market, it's important to pick a style and color that you are happy with. Make your helmet part of your every day riding and show apparel.



## IN CASE YOU WERE WONDERING...

Your first equestrian helmet is just that - your first helmet. As long as you ride, plan to replace your helmet every three to five years, depending on amount of use, normal wear and tear and your intentions for riding. Some riders who compete have separate show helmets although this isn't necessary. And of course, plan to replace your helmet if it takes any sort of significant impact.

ASTM (American Society for Testing and Materials) determines helmet standards. SEI (Safety Equipment Institute) confirms that certified helmets comply with those regulations. BSI (British Standards Institution) sets the helmet standards in the United Kingdom. All are equally reputable organizations looking out for the best interests of the consumer.

For more information on equestrian helmets, visit www.agriculture.alberta.ca/farmsafety