


Ipsos Reid

Factors Influencing Pulse Consumption in Canada

Segment Toolkit: Health Driven Persuadables










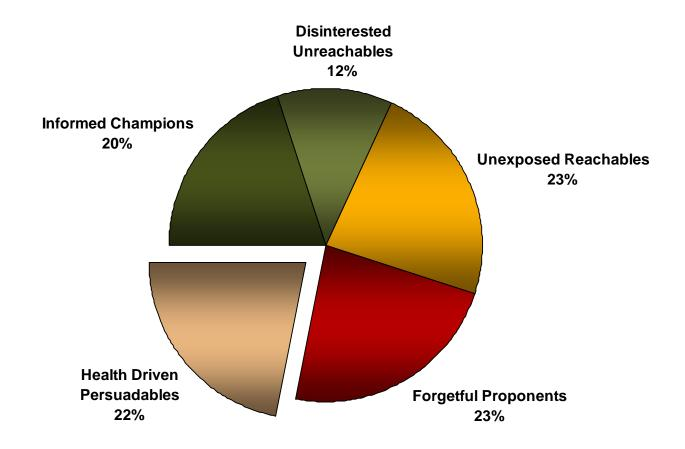
Segmentation Summary





Growing Forward

Pulse Consumer Segments



Segmentation Summary

Segment Name & Size	Informed Champions (20%)	Disinterested Unreachables (12%)	Unexposed Reachables (23%)	Forgetful Proponents (23%)	Health Driven Persuadables (22%)
Motto	"Pulses are superfoods"	"I don't give much thought to food and health"	"I don't like the taste and I don't know how to cook them, but if they are healthy and help with weight control"	"I really like pulses, but need someone to jog my memory and give me new recipe ideas"	"Tell me how! I like pulses, I find the health and enviro benefits motivating, but I don't know how to cook them"
Pulse Consumption	 51% weekly consumers & 48% monthly consumers Highest frequency of monthly consumption at ethnic restaurants 	 46% non-consumers & 46% monthly consumers Among restaurant consumers, high consumption at fast food restaurants (35%) 	 44% non-consumers & 53% monthly consumers Among restaurant consumers, lowest frequency of consumption 	 70% monthly consumers & 23% weekly consumers High past 6 months consumption at restaurants (47%) 	 75% monthly consumers & 13% weekly consumers Lower frequency of consumption at fast food and nonethnic restaurants
Attitudes Towards Pulses	 Like the taste (99% Family likes eating pulses (91%) Trying to choose vegetarian meals more often (72%) Pulses are part of traditional diet (68%) 	 Don't like the taste of pulses (37%; 26% DK/NA) Family doesn't like eating pulses (42%; 29% DK/NA) Not trying to choose vegetarian meals more often (61%; 27% DK/NA) Not part of traditional diet (60%; 27% DK/NA) 	 Don't think of including in meal planning (82%) Don't know how to cook or prepare (75%) Don't like the taste (54%; 17% DK/NA) Family doesn't like eating pulses (43%; 29% DK/NA) Not part of traditional diet (87%) Not trying to choose vegetarian meals (85%) 	 Like the taste (92%) Family likes eating pulses (74%) Know how to cook or prepare pulses (85%) Half say pulses are part of traditional diet (49%) Just under half (45%) don't think about including pulses in meal planning or preparation 	 Don't think of including in meal planning (86%) Don't know how to cook or prepare (74%) Most like the taste (77%) Comparatively fewer say their family likes eating pulses (59%) Half are trying to choose vegetarian meals more often (48%)

Segmentation Summary Continued

Segment Name & Size	Informed Champions (20%)	Disinterested Unreachables (12%)	Unexposed Reachables (23%)	Forgetful Proponents (23%)	Health Driven Persuadables (22%)
Attitudes Towards Food and Health	 Usually look at nutritional labels (96%) Concerned about eating a healthy diet (99%) Like to try out different types of foods and recipes (97%) Enjoy eating ethnic foods (84%) 	Do not usually look at nutritional labels (86%) Do not look for healthy snacks (69%) Not concerned about weight control (64%) Not concerned about eating a healthy diet (56%) Do not like to try new foods or recipes (58%)	 Concerned about weight control (90%) Concerned about eating a healthy diet (94%) Look for healthy snacks (88%) Do not like eating ethnic foods (67%) 	 Like to try out different types of foods and recipes (74%) Over half (54%) enjoy eating ethnic foods 	 Usually look at nutritional labels (90%) Look for healthy snacks (94%) Like to try out different types of foods and recipes (94%) Enjoy eating ethnic foods (81%) Busy, on-the-go lifestyle (79%)
Other Defining Characteristics	Extremely health conscious Environmentally engaged and when possible, buy food grown in Canada Health benefits clearly the most important factors when deciding whether or not to eat pulses Info about both health and environmental benefits would have a positive impact on consumption	Taste is by far the most important factor when deciding whether or not to eat pulses Info about health and environmental benefits would not make most more likely to eat pulses	Taste is the most important factor when deciding whether or not to eat pulses Info about health benefits would make the majority more likely to eat pulses	 Wanting 'variety in my diet' is a barrier to eating pulses more often Taste and health benefits are the top two factors when deciding whether to eat pulses High fibre and protein content are important Info about health benefits would make the majority more likely to eat pulses 	Extremely health conscious Environmentally engaged and when possible, buy food grown in Canada Health benefits the most important factors when deciding whether or not to eat pulses Info about both health and environmental benefits would make them more likely to eat pulses


Segmentation Summary Continued

Segment Name & Size	Informed Champions (20%)	Disinterested Unreachables (12%)	Unexposed Reachables (23%)	Forgetful Proponents (23%)	Health Driven Persuadables (22%)
Profile	Highest incidence of vegetarian or vegan in household (12%) Higher female (61%) Highest education (33% university degree, 48% post-secondary) Highest in British Columbia (29%) Half live in two person households (53%)	 Highest percentage of underweight (14%) Low incidence of heart disease or high blood cholesterol levels in household (16%) Majority male (56%) Youngest segment (average age 43 years) Less educated (15% university degree) Three-in-ten live alone 	Not differentiated by age, gender, education or income Lowest in British Columbia (13%) Highest incidence of born and raised in Canada (93%)	Majority male (55%) Older – lowest percentage of 18 to 34 year olds (20%), average age 49 years Lowest in Atlantic Canada (14%)	Not differentiated by age, gender or education Highest percentage (22%) in the \$100K+ income bracket
Messaging and Marketing	Highest consumption – no need to target directly Messages targeting other segments will resonate	Low opportunity segment Recipe ideas, health benefits and environmental benefits unlikely to have any impact	Best opportunity for converting nonconsumers Provide a variety of 'great tasting' basic recipes for pulses Focus on the health benefits of pulses, including weight control	Opportunity to move from monthly to weekly Provide new and different recipes – teach them the wide variety of ways they can be used Remind about the fibre and protein content as well as other health benefits	Opportunity to move from monthly to weekly Teach them how to cook pulses Provide a variety of quick, easy to prepare recipes including vegetarian and ethnic Primary focus health; secondary environment





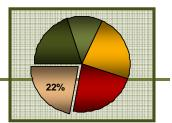
Health Driven Persuadables: Snapshot





Health Driven Persuadables

Tell me how – I like pulses, I find the health and environmental benefits motivating, but I don't know how to cook them



Key Differentiators



Attitudes Towards Pulses

- ✓ Don't think about including pulses in meal planning or preparation (86%)
- ✓ Don't know how to cook or prepare pulses (74%)
- ✓ Most like the taste of pulses (77%)
- ✓ Fewer say their family likes eating pulses (59%)
- ✓ Half are trying to choose vegetarian meals more often (48%)

Attitudes Towards Food and Health

- ✓ Usually look at nutritional labels (90%)
- ✓ Look for healthy snacks (94%)
- ✓ Like to try out different types of foods and recipes (94%)
- ✓ Enjoy eating ethnic foods (81%)
- √ Have a busy, on-the-go lifestyle (79%)

Pulse Consumption ■ Weekly ■ Monthly ■ Non-consumer 13% 75% 12% ✓ High past 6 months pulse consumption at restaurants (49%) ✓ Lower monthly consumption at fast food and non-ethnic restaurants (48%)

Demographics:

- Not differentiated by age, gender or education
- Highest percentage (22%) in the \$100K+ income bracket

Other Defining Characteristics:

- ✓ Extremely health conscious
- ✓ Environmentally engaged environmentally sustainable agricultural practices are important in food purchases (85%)
- ✓ When possible, purchase food made or grown in Canada (91%)
- Health benefits the most important factors when deciding whether or not to eat pulses
- ✓ Information about both health and environmental benefits would make them more likely to eat pulses



Health Driven Persuadables: Messaging and Marketing

- The taste, health benefits and environmental benefits of pulses all appeal to Health Driven Persuadables – moving from light to moderate consumption would not be a big stretch.
- Given that the main barriers to greater consumption of pulses are not knowing how to cook or prepare them, and not thinking about them in meal planning, persuading consumers in this segment to increase their pulse consumption seems quite feasible.
- Particularly since they like trying new and different foods and recipes, they like ethnic foods, and many are trying to choose vegetarian meals more often.
- To offset their busy lifestyle, quick recipes or '5-ingredient' recipes might be particularly appealing.
- Teaching them how to cook pulses and providing a variety of recipes, along with communicating the health benefits of pulses, should be the primary focus when targeting this segment – with some mention of environmental benefits.





Pulse Consumption: Types, Frequency and Form



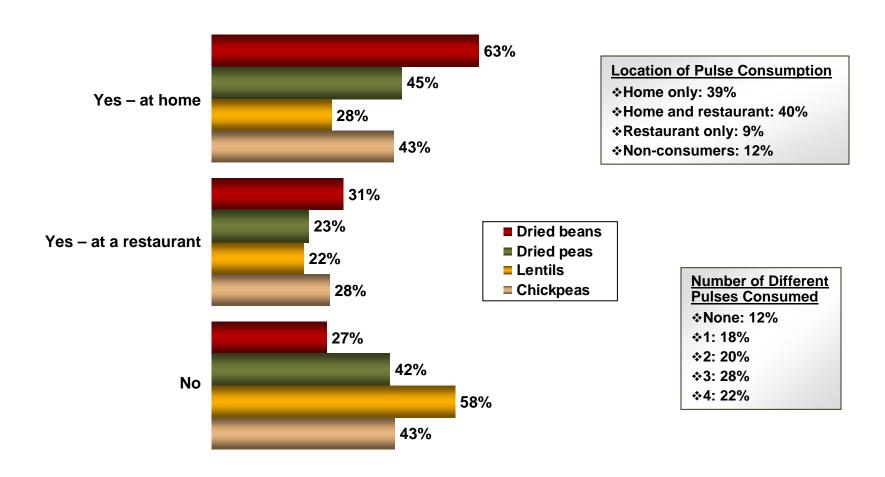


Growing Forward

Past Six Months Pulse Consumption

Health Driven Persuadables

Q1/Q5/Q9/Q13. In the past 6 months, have you eaten dishes made with dried beans/dried peas/lentils/chickpeas or chickpea flour either in your home or at any type of restaurant?





Frequency of Pulse Consumption at Home

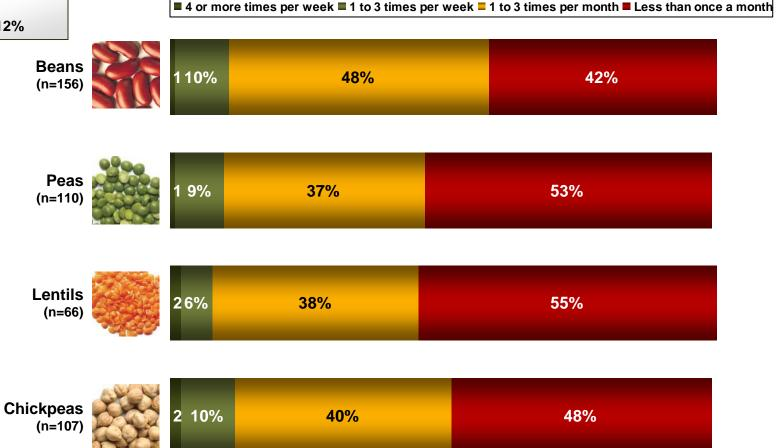
Health Driven Persuadables

Q2/Q6/Q10/Q14. How often do you or do other members of your household eat dishes made with dried beans or bean flour/dried peas/lentils/chickpeas or chickpea flour at home?

❖Moderate to heavy: 13%

❖Light: 75%

♦Non-consumers: 12%



Non-consumers = No pulse consumption in past 6 months <u>Light consumers</u> = Consumed 1 or more types pulses in the past 6 months but none weekly or more Moderate to heavy consumers = Consumed 1 or more types of pulses in the past 6 months weekly or more

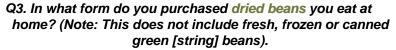
Base: Past 6 months pulse consumption at home



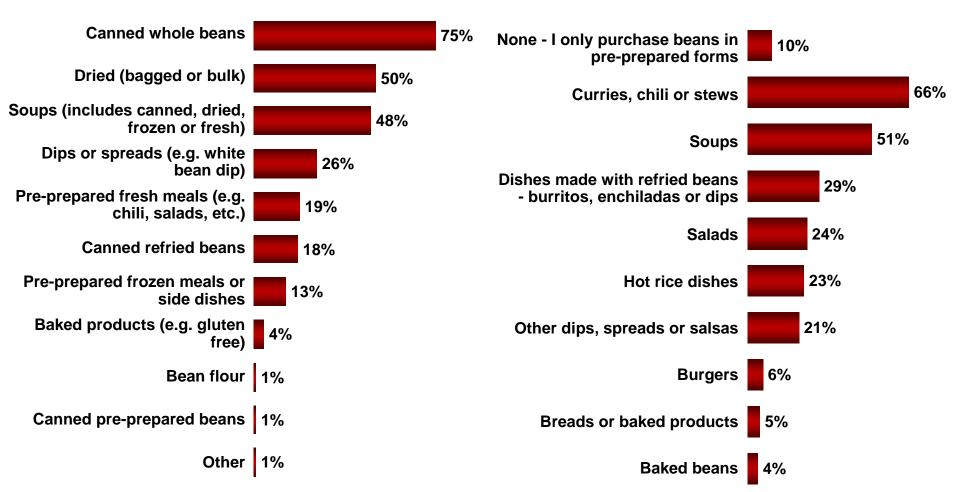


Growing Forward

Dried Beans: Form and Types of Dishes Consumed at Home Health Driven Persuadables



Q4. What types of dishes do you make with dried beans (whether bagged, bulk or canned) or bean flour at home?



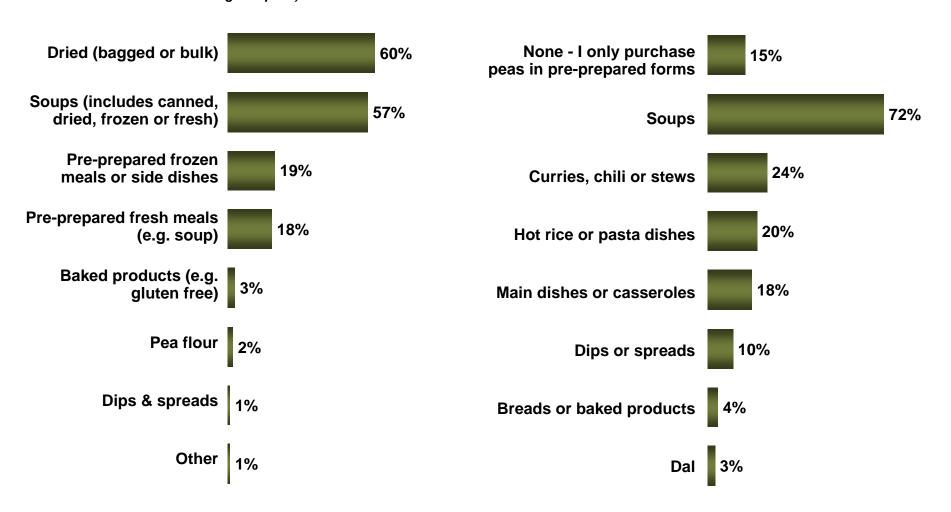
Base: Past 6 months dried bean consumption at home (n=156)



Dried Peas: Form and Types of Dishes Consumed at Home Health Driven Persuadables

Q7. In what form do you purchased dried peas you eat at home? (Note: This does not include fresh, frozen or canned green peas).

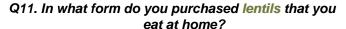
Q8. What types of dishes do you make with dried peas (whether bagged, bulk or canned) or pea flour at home?



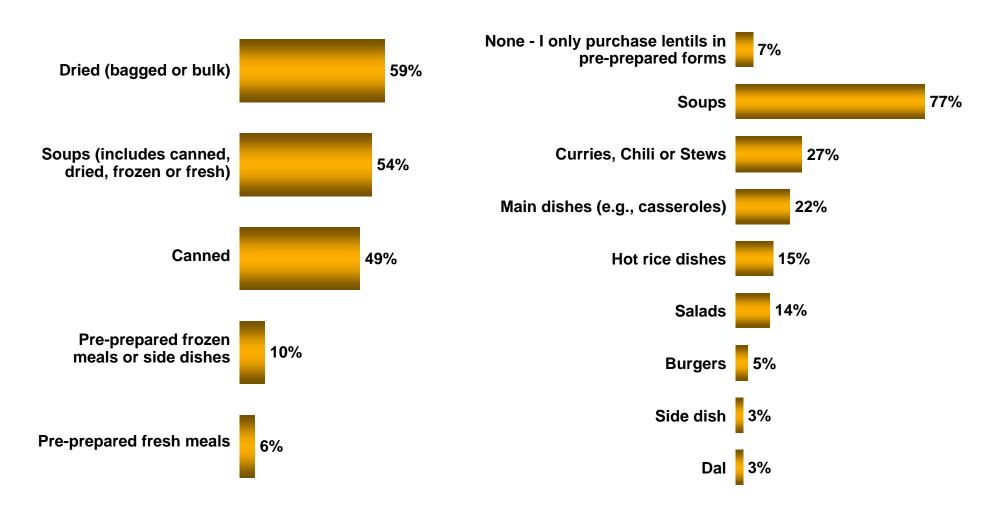
Base: Past 6 months dried peas consumption at home (n=110)



Lentils: Form and Types of Dishes Consumed at Home Health Driven Persuadables



Q12. What types of dishes do you make with lentils (whether bagged, bulk or canned) at home?



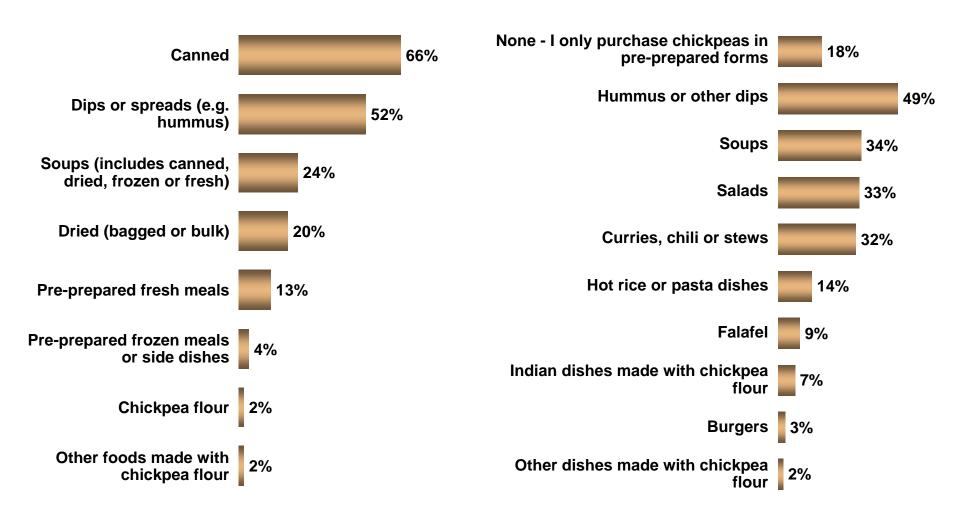
Base: Past 6 months lentil consumption at home (n=66)



Chickpeas: Form and Types of Dishes Consumed at Home Health Driven Persuadables

Q15. In what form do you purchased chickpeas that you eat at home?

Q16. What types of dishes do you make with chickpeas (whether bagged, bulk or canned) or chickpea flour at home?



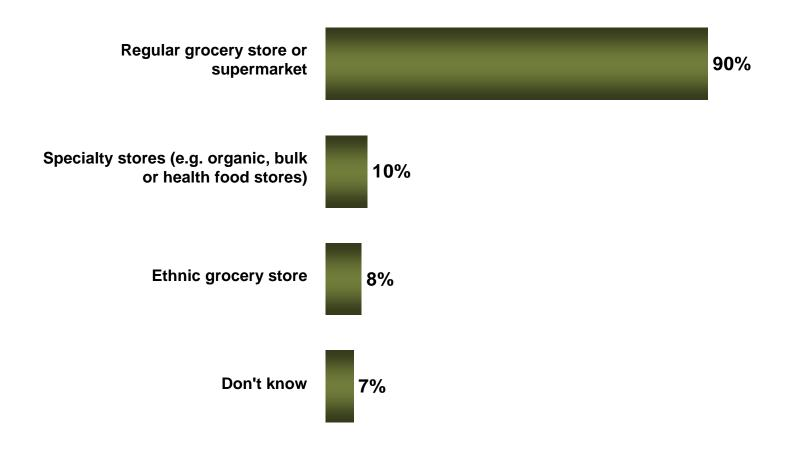
Base: Past 6 months chickpea consumption at home (n=107)



Purchase of Pulses for Home Use

Health Driven Persuadables

Q17. Where do you usually purchase pulses that you use at home?



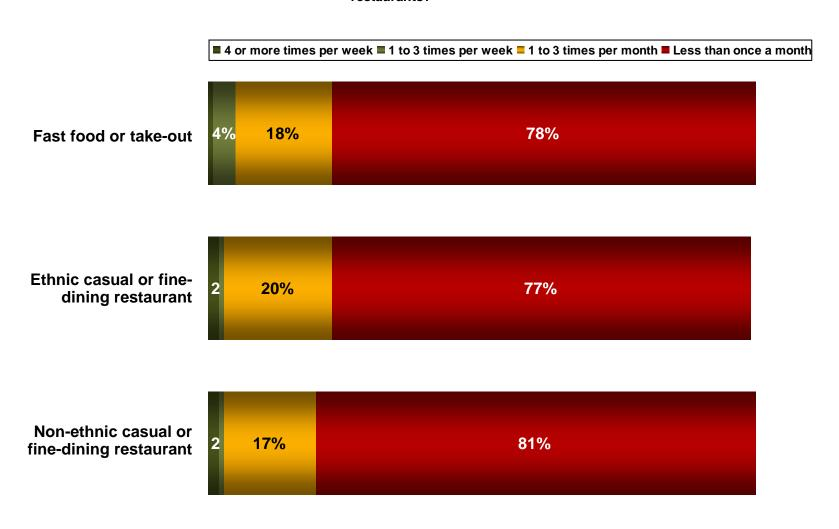
Base: Past 6 months pulse consumption at home (n=198)



Frequency of Pulse Consumption at Restaurants

Health Driven Persuadables

Q18. Approximately, how often do you eat dishes using pulses (dry beans, peas, lentils and chickpeas) at each of the following types of restaurants?

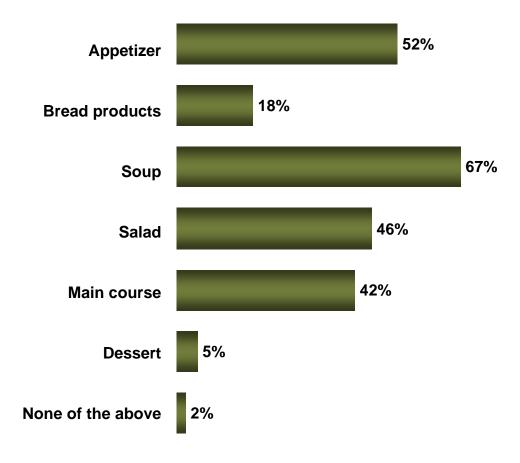


Base: Past 6 months pulse consumption at a restaurant (n=122)



Types of Pulse Dishes Consumed at Restaurants Health Driven Persuadables

Q19. What types of dishes made with pulses do you typically eat at restaurants?



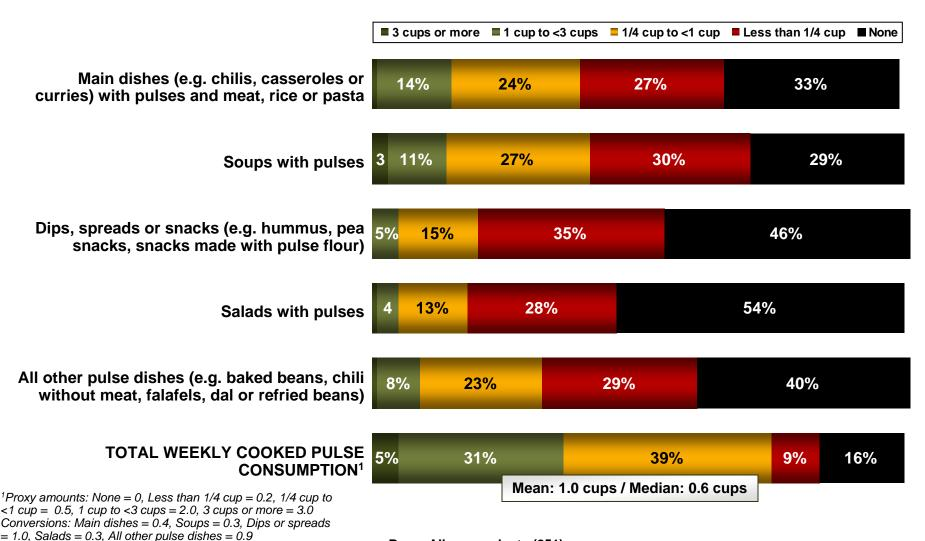
Base: Past 6 months pulse consumption at a restaurant (n=122)



Weekly Cooked Pulse Consumption

Health Driven Persuadables


Q20. Thinking about a typical week, approximately, how many total cups of prepared foods that include pulses (beans, peas, lentils or chickpeas) would you eat? Please consider all locations (at home, in restaurants) and all forms (soups, chilis, dips, snacks).







Pulse Consumption: Motivators and Barriers



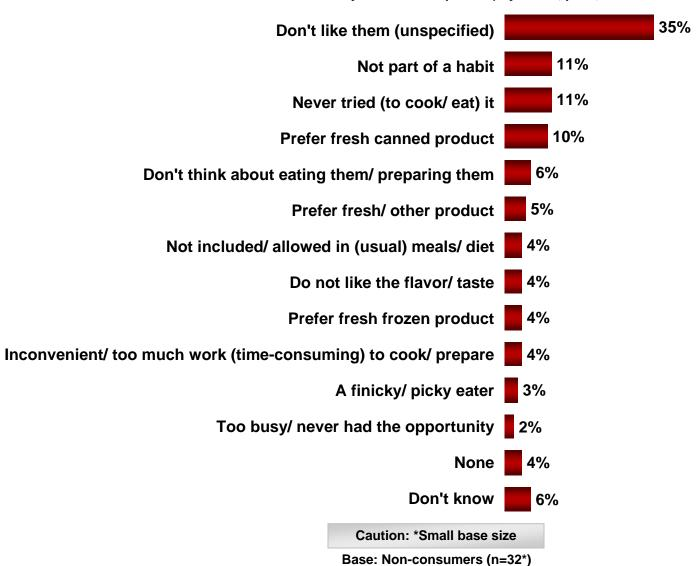


Growing Forward

Reasons for Not Eating Pulses

Health Driven Persuadables

Q21. What are the main reasons you do not eat pulses (dry beans, peas, lentils and chickpeas)?



Ipsos Reid 22

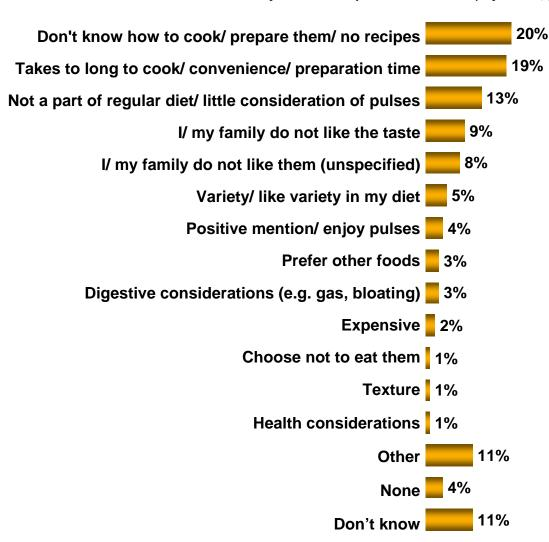


Growing Forward *******

Reasons for Not Eating Pulses More Often

Health Driven Persuadables

Q23. What are the main reasons you don't eat pulses more often (dry beans, peas, lentils and chickpeas)?



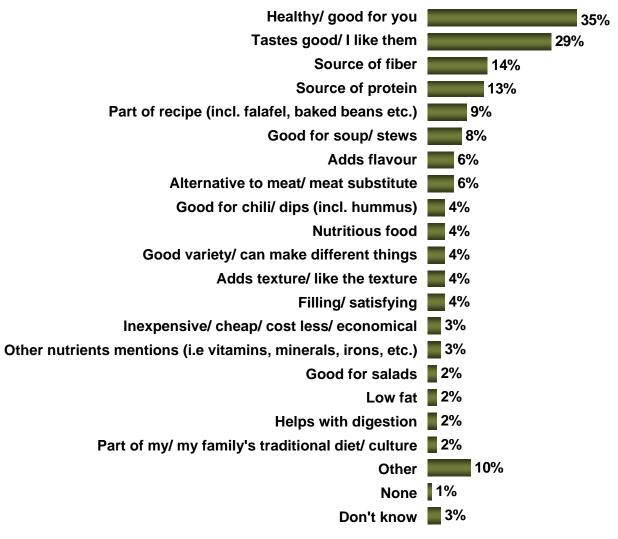
Base: Light consumers (n=189)



Reasons for Eating Pulses

Health Driven Persuadables

Q22. What are the main reasons you eat pulses (dry beans, peas, lentils and chickpeas)?



Base: Light, moderate and heavy consumers (n=219)

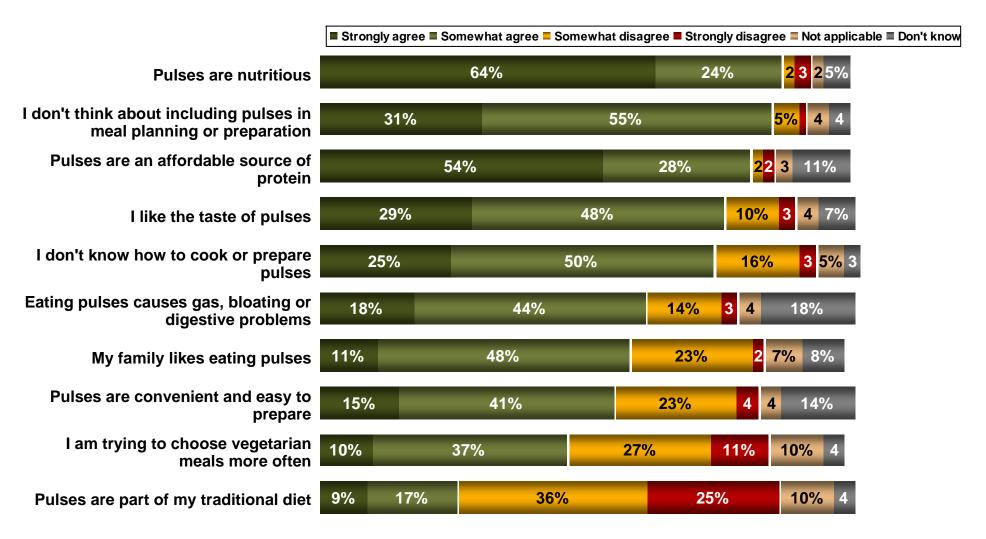


Growing Forward

Attitudes Regarding Pulses

Health Driven Persuadables

Q24. Please indicate your agreement or disagreement with the following statements.



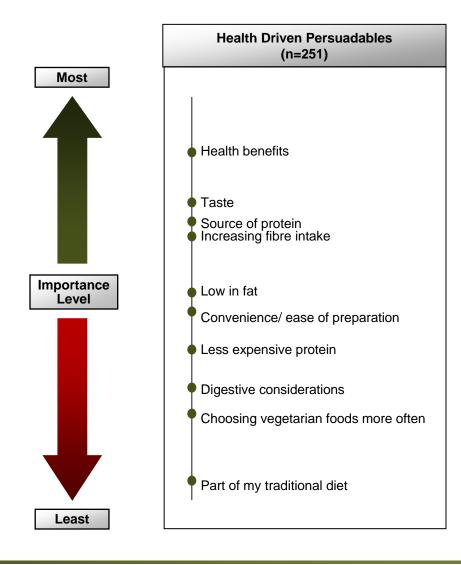


Growing Forward

Importance of Factors for Pulse Consumption

Health Driven Persuadables

Q25. Which of the following factors is most important to you and least important to you when deciding whether or not to eat pulses?

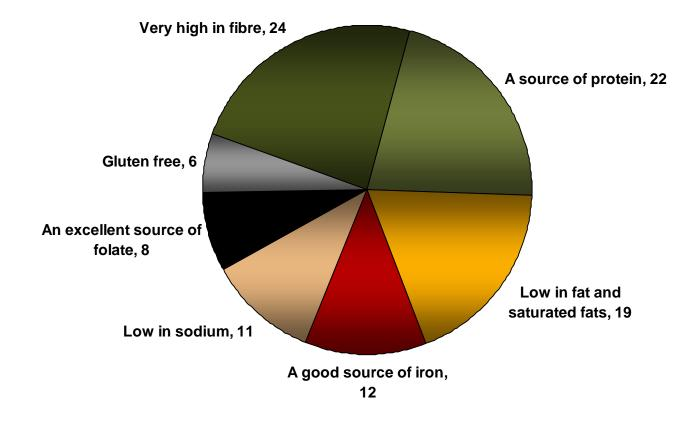




Nutritional Information Influencing the Purchase of a Processed Pulse Product

Health Driven Persuadables

Q26. To what degree would each of the following factors influence your decision to purchase a processed food product containing pulses? The product could be a number of things such as pasta, crackers, cereal or a snack item. Please assume you have 100 points and can allocate 0 to 100 points to each factor.

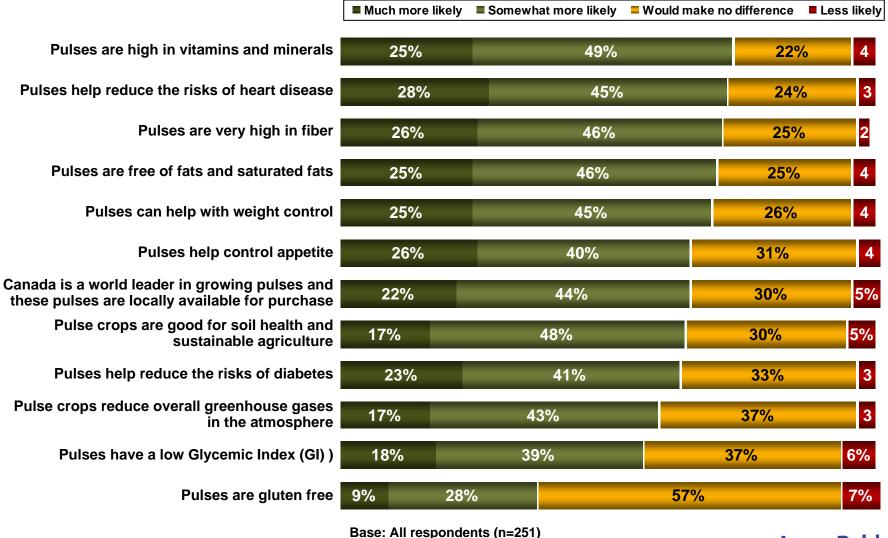




Influence of Information on Eating Pulses

Health Driven Persuadables

Q28. What follows are some facts about pulses, relating to personal health and the environment. Please indicate if knowing this information would make you more likely or less likely to eat pulses and pulse products.

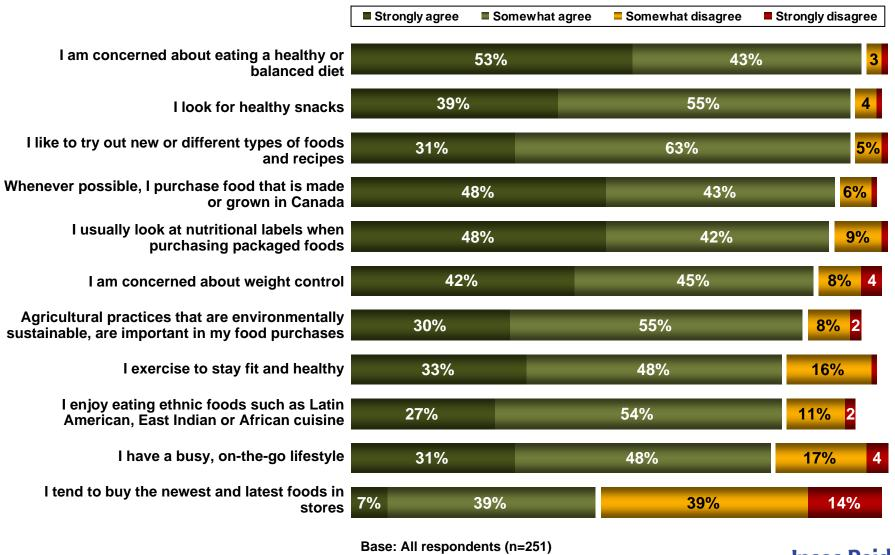




Attitudes Towards Food and Health

Health Driven Persuadables

Q27. Please indicate your agreement or disagreement with the following statements.







Pulse Consumption: Information Sources

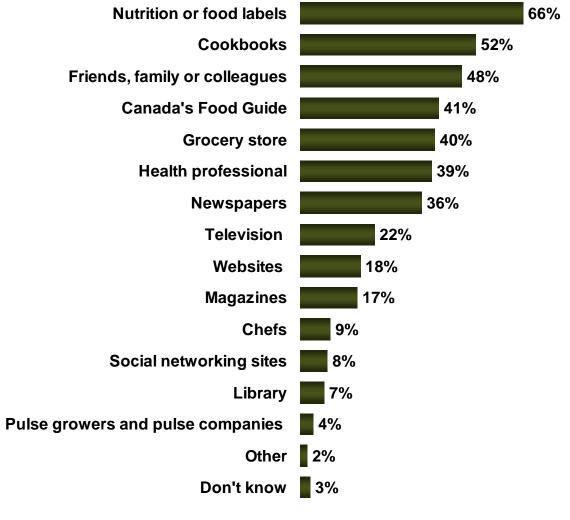




Information Sources for Healthy Eating

Health Driven Persuadables

Q29. Where do you typically get your information on healthy eating?



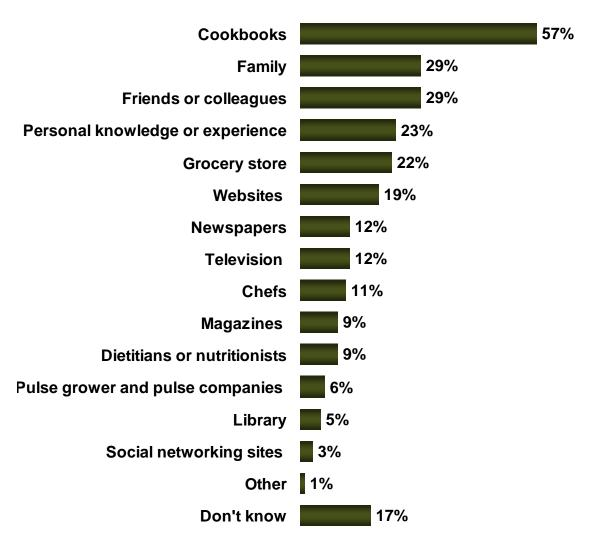


Growing Forward

Information Sources for Preparing Pulses

Health Driven Persuadables


Q30. Where do you typically get your information about preparing pulses?





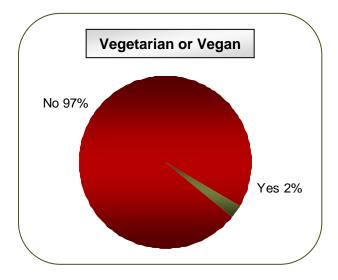


Respondent Characteristics: Health Profile and Demographics





Health Profile Health Driven Persuadables



Incidence of Disease

Heart disease or high blood cholesterol levels	21%
Diabetes	16%
Celiac disease	2%
None of the above	67%
Decline to respond	1%

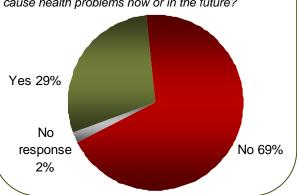
Reported Weight

For your height and weight would you say you are...?

Very underweight	0%
Somewhat underweight	5%
Average weight	46%
Somewhat overweight	41%
Very overweight	7%
Decline to respond	1%

Advised about Weight

Have you (or family members in your household) been advised by a health professional that your weight may cause health problems now or in the future?





Tenure in Canada and Ethnic Background

Health Driven Persuadables

Tenure in Canada

Born and raised	84%
More than 20 years	11%
11 to 20 years	3%
6 to 10 years	1%
5 years or less	1%

Base: All respondents (n=251)

Age Left Country of Birth

Under the age of 12	44%
12 to 17	15%
18 or older	29%
Decline to respond	13%

Base: Not born and raised in Canada (n=38)

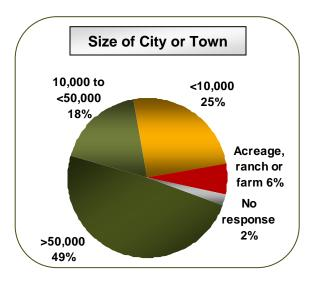
Ethnic Background

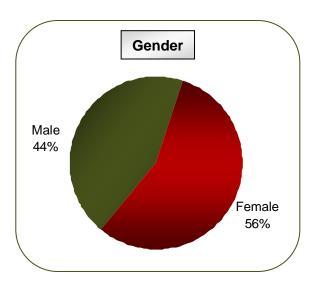
As you know, we all live in Canada, but our ancestors come from many different ethnic backgrounds. What is the main background of your ancestors?

Canadian	36%
British	33%
European (French, German, Greek, Italian, Spanish, Ukrainian, Polish, Hungarian, Serb, or other)	23%
East or Southeast Asian	4%
Other	2%
Decline to respond	2%



Demographics Health Driven Persuadables





18 to 24 years		8%
25 to 34 years		22%
35 to 44 years		13%
45 to 54 years		25%
55 to 64 years		19%
65 years or older		11%
Decline to respond	·	1%
	Mean	46

Household Size

1 person	16%
2 people	50%
3 people	18%
4 or 5 people	16%
6 or more people	0%
Decline to respond	0%

Education


High school or less	29%
Some university,/college/ post secondary technical	17%
Graduated college/ post secondary technical	28%
Completed university undergraduate degree	15%
Completed university post graduate degree	10%
Decline to respond	1%

Income

Less than \$30,000	13%
\$30,000 to just under \$60,000	22%
\$60,000 to just under \$100,000	25%
\$100,000 or more	22%
Decline to respond	18%







Contact

Sheela Das Associate Vice President 403-294-7382 <u>sheela.das@ipsos.com</u>